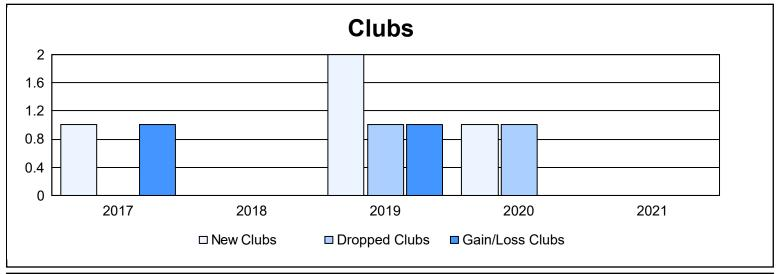
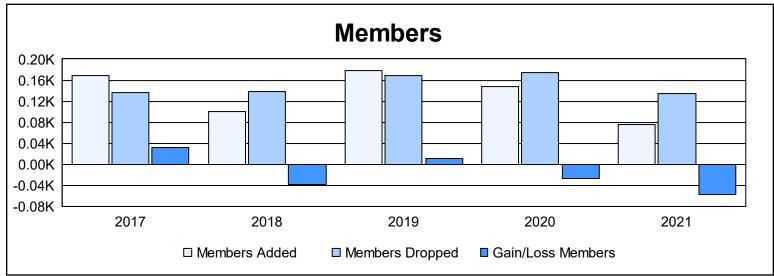
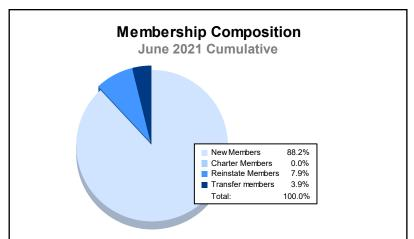
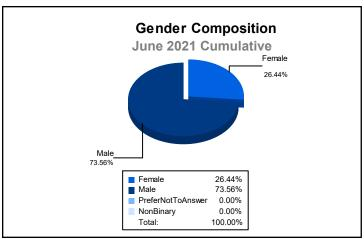
District 103NIE As of June 2021 Cumulative

Year	New Clubs	Dropped Clubs	Gain/ Loss Clubs	New Members	Charter Members	Reinstate Members	Transfer Members	Total Member Added	Total Members Dropped	Gain/ Loss Members
2016-2017	1	0	1	130	21	5	12	168	136	32
2017-2018	0	0	0	84	0	5	12	101	139	-38
2018-2019	2	1	1	109	44	6	20	179	169	10
2019-2020	1	1	0	84	22	2	39	147	175	-28
2020-2021	0	0	0	67	0	6	3	76	134	-58
Average	1	0	0	95	17	5	17	134	151	-16









MBR0065 Page 2 of 2 8/17/2021 9:40:13AM